

## ProAccurate® Insta-Read® Candy & Deep Fry Thermometer

#### THE TIME & TEMPERATURE COMPANY®

100 to 400°F

### **Perfect For**


- · Candy, jelly, deep-frying, meats, poultry, yeasts & dough
- Stovetop, conventional & microwave ovens

### Easy To Use

- 1.75"/4.4 cm dial
- Target range indication
- Color-coded scale
- Adjustable stainless steel clip

### Features

- NSF® Certified
- 7"/17.8 cm stem
- Waterproof
- Shatterproof
- Polycarbonate lens
- Stainless steel housing
- Field calibration
- Calibration tool on sheath
- Food-safe ABS plastic sheath with BioCote<sup>®</sup>
- Sheath can be used as handle extension
- Mounting: pocket clip



### Versatile. Precise. Delicious!

- The IRXL400 is perfect for professional results with candy, jelly, deep-frying, meats, poultry, yeasts, and dough. Use this thermometer for foods cooked in conventional or microwave ovens.
- This INSTA-READ® thermometer is a precision instrument, yet is rugged and durable. Use it for quick, accurate readings during stovetop cooking or after food has been removed from conventional or microwave ovens.
- The exclusive, adjustable stainless steel clip makes it easy to mount on the sides of pots. Push the clip down onto the rim of the pot as far as it will go. Adjust the thermometer so that the stem tip is just above the bottom of the pot.
- Field calibration instructions are available at www.cdn-timeandtemp.com

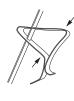
Note: Clean the thermometer stem before each use.

Important: DO NOT LEAVE IN HOT OVEN OR MICROWAVE.

### Adjustable Stainless Steel Clip

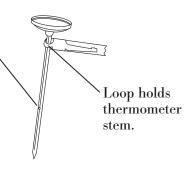
CAUTION: Always position the IRXL400 on the pot before filling it and/or applying heat.

Insert the stem through both holes in the attachment clip. Press the top portion of the clip together for easier sliding up the thermometer stem. Push the clip down onto the side of the pot and position it until the stem tip is just above the bottom.



Important: Keep stem away from direct heat of the cooktop burner.

Temperature sensor is between "dimple" and tip of stem. For best accuracy, stem should be inserted into food to dimple or higher.











Note: Clean the thermometer stem before each use.

**Tip:** Meat should be allowed to "rest" for 10 to 15 minutes after it is removed from oven. This allows time for the meat's internal temperature to stabilize and the juices to redistribute. This will result in a roast that is both juicier and easier to carve.

# USDA SAFE FOOD TEMPERATURES

*Beef, Veal, Lamb - well	160°F71°C
*Beef, Veal, Lamb - medium	145°F63°C
*Beef, Veal, Lamb - rare	140°F60°C
Poultry	165°F74°C
*Pork/Ham - pre-cooked	
Ground Meat	



### **CANDY TEMPERATURE GUIDE**

Jelly	220°F.	104°C
Thread2		
Soft Ball2	34-240°F.	112 <b>-</b> 115°C
Firm Ball2	44-248°F.	118-120°C
Hard Ball2	50-266°F.	121-130°C
Soft Crack 2	70-290°F.	132-143°C
Hard Crack 3	00-310°F.	149-154°C
Caramelize3	16-338°F.	158-170°C

### HIGH ALTITUDE ADJUSTMENT FOR CANDY-MAKING

STAGE	2,000 feet	5,000 feet	7,500 feet
Soft Ball	230-236°F	224-230°F	219-225°F
Firm Ball	238-244°F	232-238°F	227-233°F
Hard Ball	246-264°F	240-258°F	235-253°F
Soft Crack	266-286°F	260-286°F	255-275°F
Hard Crack	296-306°F	290-300°F	285-295°F

#### **OIL TEMPERATURE GUIDE**

325–375°F/163-190°C is the normal desired temperature for deep fry cooking.

Note: When food is added to hot oil, the temperature of the oil immediately drops at least 50°F/28°C. You will need to bring the oil temperature back to the desired cooking temperature. Frying at lower temperatures results in lighter color, less flavor development and increased oil absorption.

#### **DEEP FRY TEMPERATURE GUIDE**

Deep Fry Lo 325-340°F 163-170°C
Deep Fry Hi 340-365°F 170-185°C
Shrimp350°F 177°C
Chicken
Onions
Fish
Doughnuts/Fritters . 375°F191°C
French Fries





Antimicrobial properties are built-in to inhibit the growth of bacteria that may affect this product. According to EPA guidelines we cannot claim that the antimicrobial properties in this product protect users or others against bacteria, viruses, germs, or other disease organisms. This product does not protect users or

others against food-borne bacteria. Always clean and wash this product thoroughly before and after each use.

The information in this document has been reviewed and is believed to be accurate. However, neither the manufacturer nor its affiliates assume any responsibility for inaccuracies, errors or omissions that may be contained herein. In no event will the manufacturer or its affiliates be liable for direct, indirect, special, incidental or consequential damages arisen by using this product or resulting from any defect/omission in this document, even if advised of the possibility of such damages. The manufacturer and its affiliates reserve the right to make improvements or changes to this document and the products and services described at any time, without notice or obligation.



5-Year Limited Warranty: Any instrument that proves to be defective in material or workmanship within five years of original purchase will be repaired or replaced without charge upon receipt of the unit prepaid at: CDN, PO Box 10947, Portland, OR 97296-0947. This warranty does not cover damage in shipment or failure caused by tampering, obvious carelessness or abuse.



Component Design Northwest, Inc. PO Box 10947
Portland, OR 97296-0947
Tel 800 338-5594
Fax 800 879-2364
info@cdn-timeandtemp.com
www.cdn-timeandtemp.com



\*USDA does not endorse any product, service or organization